

## **NEW BUILD - 14.8m Open Coastal Ferry**

Listing ID: 1128566

DESCRIPTION:
DATE LAUNCHED:
LENGTH:
BEAM:
DRAFT:
LOCATION:
BROKER:

NEW BUILD - 14.8m Open Coastal Ferry

Built to Order 14.8m (48ft 6in) 4.5m (14ft 9in) 0.65m (2ft 1in) ex factory, Thailand Geoff Fraser

## **General Description**

LOA: 14.8m (48ft 6in) LWL: 13.1m (42ft 11in) Beam: 4.5m (14ft 9in) Deadrise: 18 deg Draft: 0.65m (2ft 1in) Fuel: 1290 litres

Power: 4x 300hp Mercury Verado

Pax: 48 Crew: 2

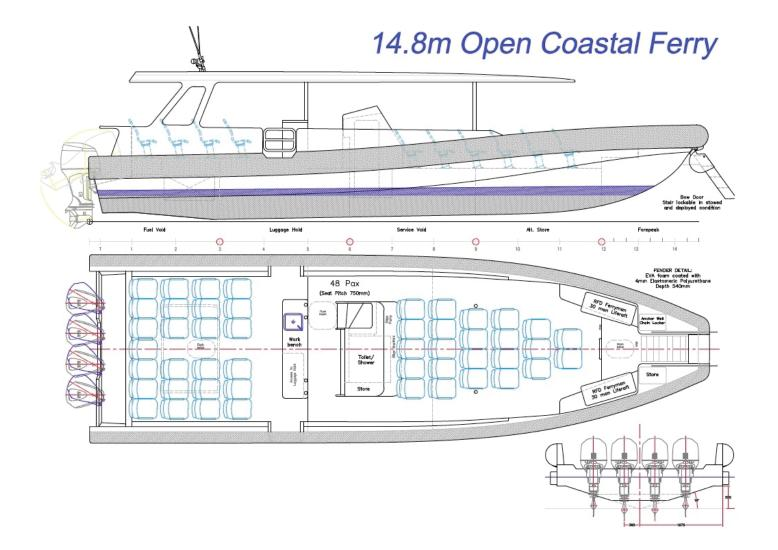
Speed (max): 40 knots (4.55t dwt) Speed (cruise): 28 knots (4500rpm)

Luggage: 9m3

Class Standard: DNV HSLC R3

Survey NSCV 1C

Construction: Marine Grade Aluminium



LOA: 14.8m (48ft 6in) LWL: 13.2m (43ft 3in) Beam: 4.5m (14ft 9in) Deadrise: 18 deg Draft: 0.65m (2ft 1in) Fuel: 1200 litres

Engine: 2x Cummins QSC8.3, 500hp @ 2600rpm

Gearbox: 2x ZF302V Propulsion: 2x 28" FPP

Pax: 48 Crew: 3

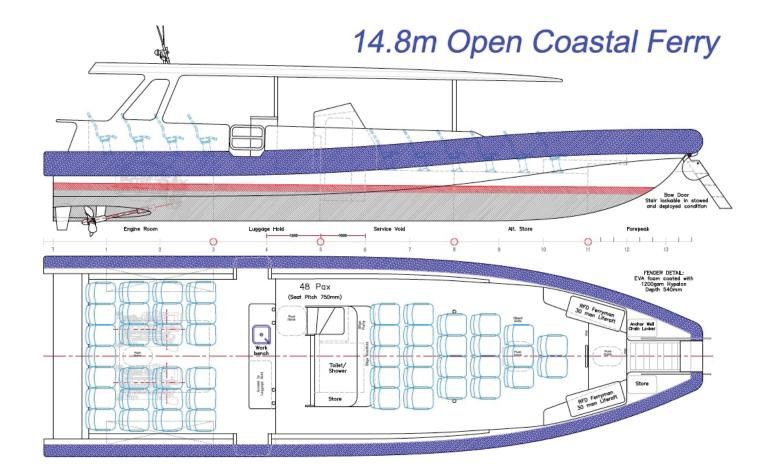
Speed wkg: 32 knots (4.1t dwt 2100rpm);

30 knots (5.8t dwt 2100rpm) Deck Area: 38.6sqm

Class Standard: DNV HSLC R3 Passenger

Survey: NSCV 1C

Construction: Marine Grade Aluminium



LOA: 14.8m (48ft 6in) LWL: 13.2m (43ft 3in) Beam: 4.5m (14ft 9in) Deadrise: 18 deg Draft: 0.65m (2ft 1in) Fuel: 1290 litres

Engine: 2x Cummins QSL9, 405hp @ 2100rpm

Gearbox: 2x ZF280-1 Propulsion: 2x KMW A32

Pax: 47 Crew: 3

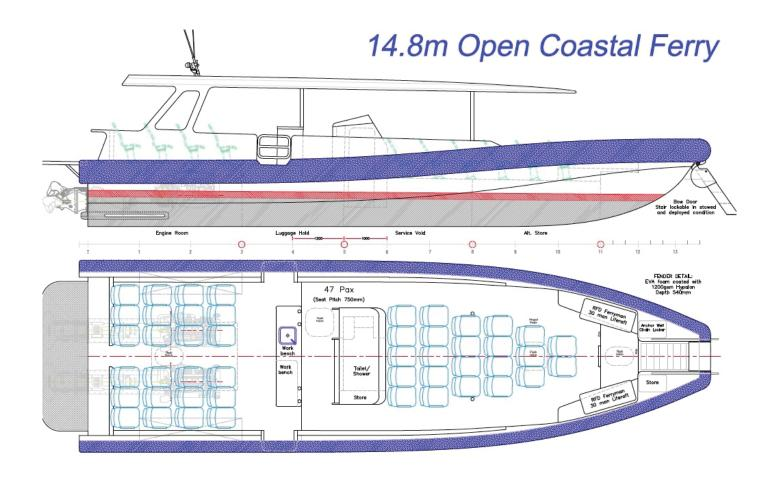
Speed wkg: 30 knots (4.1t dwt 2100rpm);

28 knots (4.1t dwt 1700rpm) 28 knots (5.8t dwt 2100rpm) Deck Area: 38.6sqm

Class Standard: DNV HSLC R3 Passenger

Survey: NSCV 1C

Construction: Marine Grade Aluminium



**IMPORTANT**: The Company offers the details of this vessel in good faith but cannot guarantee or warrant the accuracy of this information nor warrant the condition of the vessel. A buyer should instruct their agents, or their surveyors, to investigate such details as the buyer desires validated. This vessel is offered subject to prior sale, price change, or withdrawal without notice.



